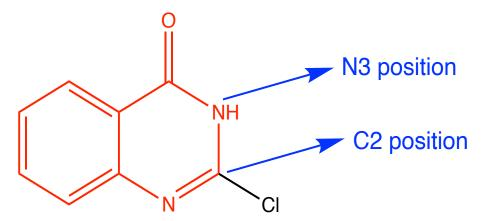


INTRODUCTION

What is quinazolinone?

- Privileged organic scaffolds (Figure 1)
- Ubiquitous among biologically active medicinal targets.



<u>Figure 1</u>: An example of C2 substituted quinazolinone with quinazolinone core in red

Why should we care?

- Quinazolinone's structure sets the foundational framework that can be chemically altered at the C2 and N3 position (Figure 1) to exhibit a wide array of biological effects such as anti-parasitic activity.
- The relatively stable, and alterable structure of the heterocyclic rings makes quinazolinone an ideal chemical scaffold for pharmaceutical development.

Project Goal:

Synthesize 2, N3-disubstituted quinazolin-4(3H)-ones and gain synthetic insights into the reactivity of 4(3H)-Quinazolinones.

APPROACH

PART I: Study the effects of different C2 substituents on quinazolinone N3 alkylation outcome using scheme shown in Figure 2.

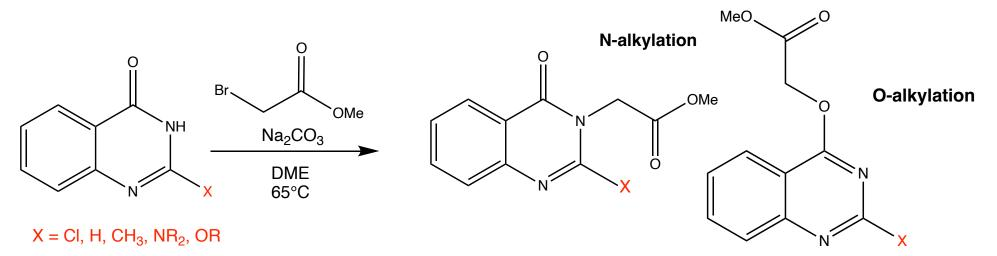
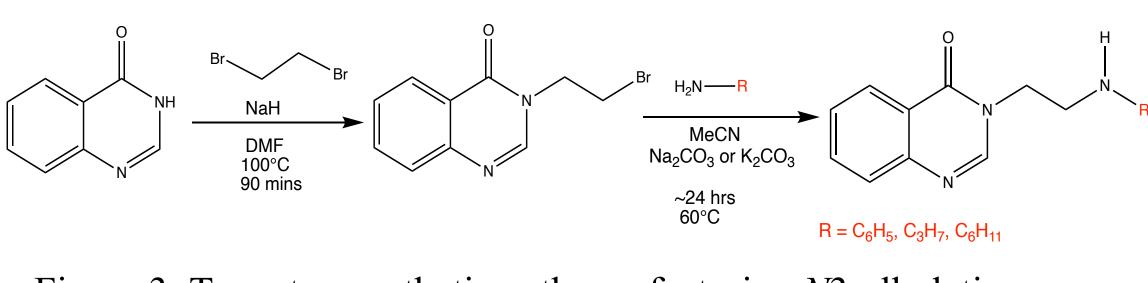


Figure 2: Reaction scheme to study the efficacy and regioselectivity of alkylation of varying C2 substituents of quinazolinones using methyl bromoacetate.

PART II: Study the synthesis of *N*3-alkylamino-4-quinazolinones from 4-hydroxyquinazoline (Figure 3).



<u>Figure 3</u>: Two-step synthetic pathway featuring N3-alkylation followed by reaction with various 1° amines.

Synthesis of 2, N3-Disubstituted Quinazolin-4(3H)-ones Manjot Saroya and Dr Kelly Kim

RESULTS

PART I Observations:

- When R = Cl, using Na₂CO₃ as the base resulted in a good yield (Figure 4a).
- *O*-alkylation product was not observed.
- When $R=CH_3$, using Na_2CO_3 did not form the expected product. Then, using a stronger base (NaH) resulted in a good yield of expected product (Figure 4b). H-NMR confirmed formation of product (Figure 4c).

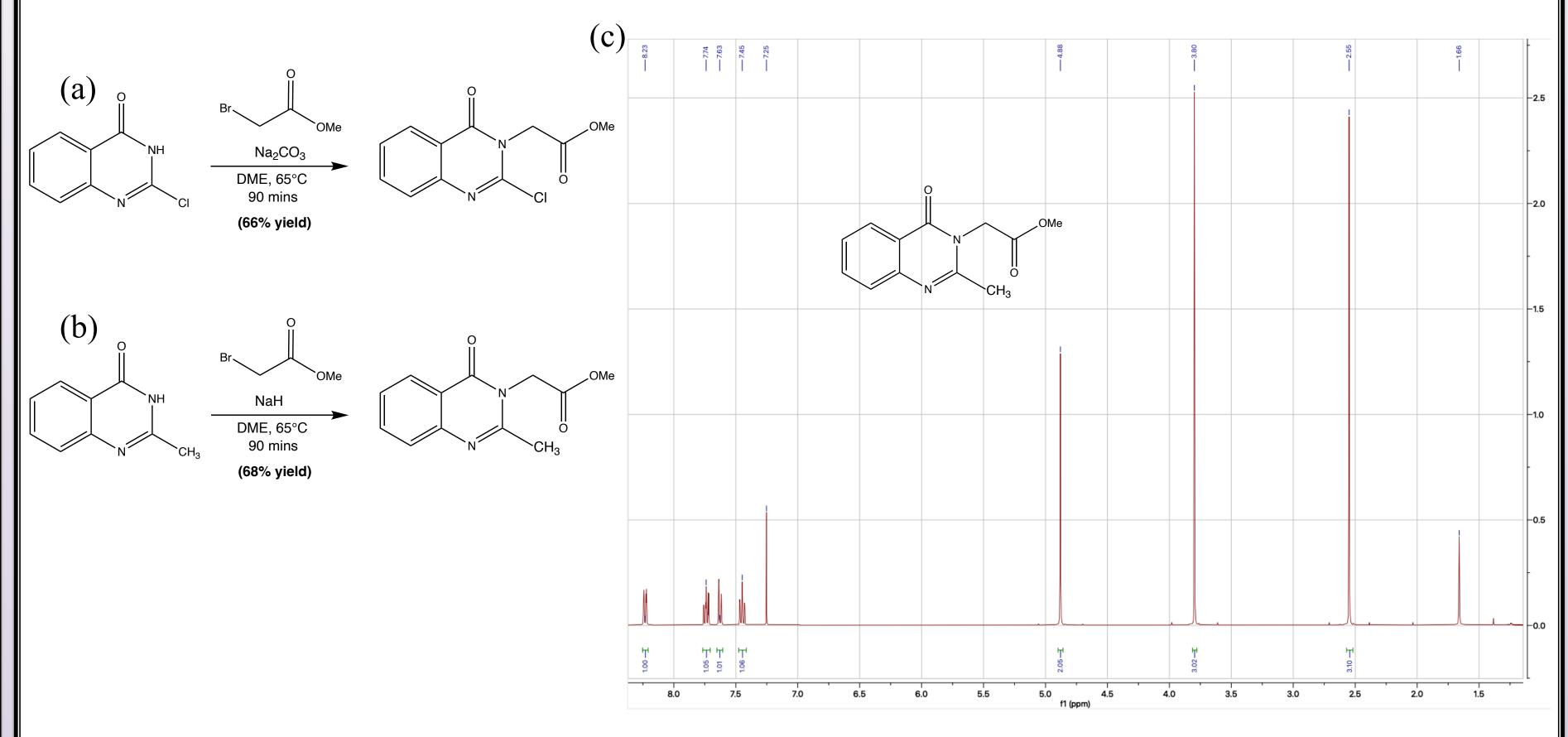
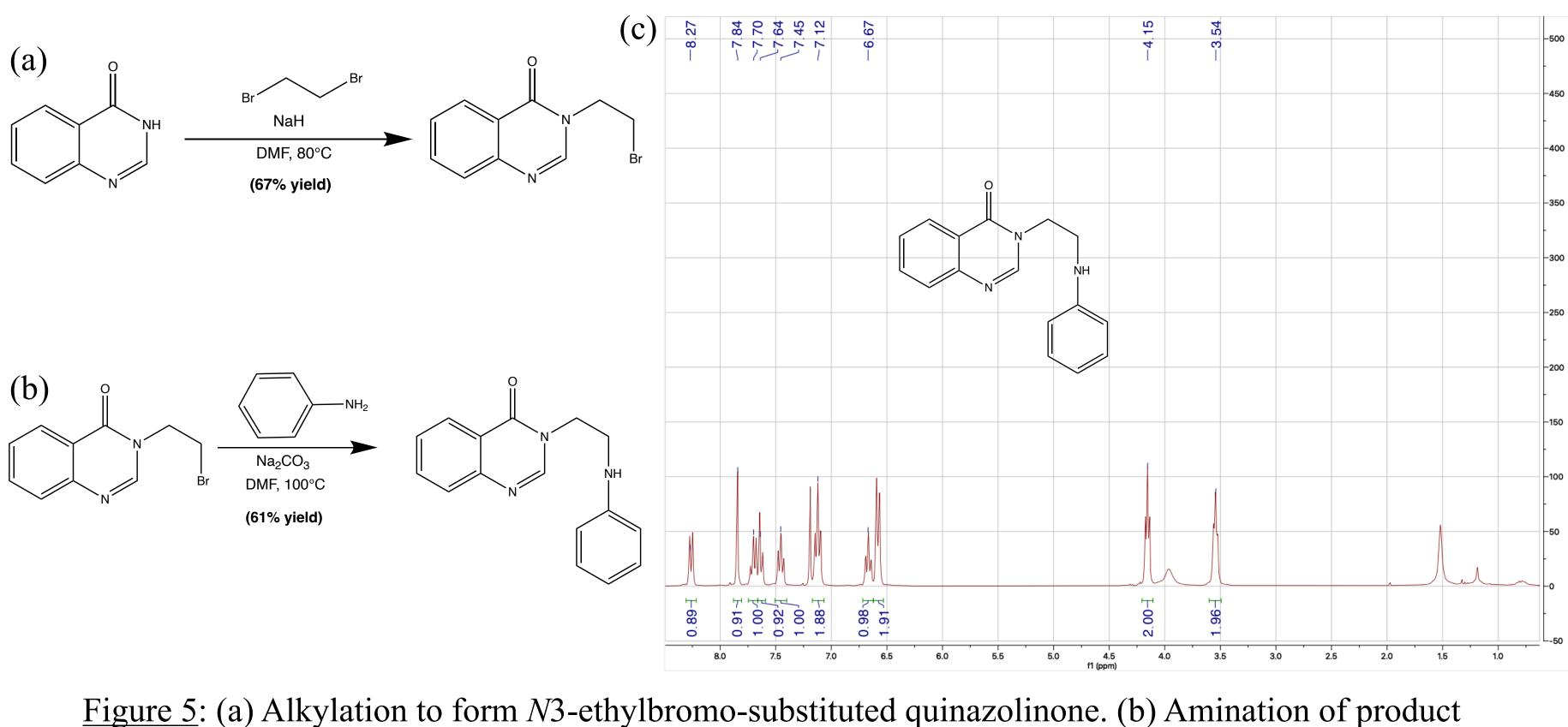


Figure 4: (a) Alkylation of C2-chloro-substituted quinazolinone. (b) Alkylation of C2-methyl-substituted quinazolinone. (c) H-NMR (in CDCl₃, 400 MHz) of the C2-chloro-*N*-alkylated product from part b.

PART II Observations:

- Synthesis of *N*3-ethylbromo-substituted quinazolinone proceeded smoothly in good yield. (Figure 5a)
- For subsequent amination using 1° amine RNH_2 , when $R=C_6H_5$, a good yield was obtained (Figure 5b). H-NMR confirmed formation of product (Figure 5c).



from part a with PhNH₂. (c) H-NMR (in CDCl₃, 400 MHz) of the product from part b.

PART I:

- substrates without electron-withdrawing substituents.
- Less bulky groups at the C2 position give a better yield of the product.
- Only *N*-alkylation occurs.

PART II:

- Subsequent amination of the N3-alkylated quinazolinones is promoted by increased reaction times.
- Side reactivity of quinazolinones was frequently noted that resulted in an elimination reaction product, alkene at the N3 position.
- Shape and bulkiness of 1° amine influence yield and product identity.

FUTURE DIRECTIONS

- Explore increased reaction times for Part I reactions.
- Synthesize more C2-substituted starting materials for Part I.
- Experiment with other 1° amines in Part II to confirm the effect of shape and bulkiness on the reaction
- Study further reactivity of N3-alkylamino quinazolinone products.


ACKNOWLEDGEMENTS

A special thanks to:

- Dr. Kelly Kim for her mentorship and efforts in organizing this research project
- My fellow O-chem lab researchers (Sam, Favor and Cindy) for their dedication and support throughout the project
- University of Puget Sound and UW Seattle H-NMR facility

REFERENCES

- Chen, G. S.; Kalchar, S.; Kuo, C.-W.; Chang, C.-S.; Usifoh, C. O.;
- Chern, J. Org. Chem. 2003, 68, 2502-2505.
- Hori, M.; Ohtaka, H. Chem. Pharm. Bul. 1993, 41, 1114-1117. Wang Chen J Chem Res 2011 4



CONCLUSION

Optimal *N*3-alkylation requires a strong base for